

3921 CHURCH STREET & CLARKSTON, GEORGIA 30021 (404) 296-6489 & WWW.CLARKSTONGA.GOV

## SPECIAL CALLED CITY COUNCIL MEETING AGENDA

## 1. CALL TO ORDER

2. <u>ROLL CALL</u>

## 3. PUBLIC COMMENTS

- 4. <u>NEW BUSINESS</u>
  - A. Presentation of Proposed 2023 Millage Rate.
  - B. PUBLIC HEARING on Proposed 2023 Millage Rate.

## 5. ADJOURNMENT

## PUBLIC PARTICIPATION BY VIDEO CONFERENCE

The City of Clarkston, Georgia will conduct the City Council Meeting at 10:00 a.m. on Tuesday, June 20, 2023. The public may participate in the meeting by using the following information below:

https://us02web.zoom.us/j/84677528416?pwd=OHpaMTVrWVRYdENhUnAwNnRjMzdmUT09

Dial by your location +1 312 626 6799 US (Chicago) +1 646 558 8656 US (New York) +1 301 715 8592 US (Washington DC) +1 669 900 9128 US (San Jose) +1 253 215 8782 US (Tacoma) +1 346 248 7799 US (Houston) Meeting ID: 846 7752 8416 Passcode: 086832 Find your local number: https://us02web.zoom.us/u/kuYfri8XK Mayor Beverly H. Burks

Councilmembers: Jamie Carroll Laura Hopkins Awet Eyasu Yterenickia Bell Debra Johnson Susan Hood Shawanna Qawiy, City Manager

Tuesday, June 20, 2023 - 10:00 AM IN-PERSON & ZOOM

## **CITY OF CLARKSTON**

## CITY COUNCIL SPECIAL CALLED CITY COUNCIL MEETING

**BUSINESS AGENDA / MINUTES** 

HEARING TYPE: Public Hearing

MEETING DATE: JUNE 20, 2023

SUBJECT: Discuss Fiscal Year 2023 Proposed Advertised Millage Rate

ITEM NO: 4

ACTION TYPE: DISCUSSION

DEPARTMENT: Administration

PUBLIC HEARING: X YES NO

ATTACHEMENT: □YES ⊠NO Pages:

INFORMATION CONTACT: Shawanna Qawiy PHONE NUMBER: 404-296-6489

PURPOSE:

To Set the 2023 Advertised Millage (Tax) Rate.

NEED/ IMPACT:

The City of Clarkston received its first Valuation Report from DeKalb County in preparation for the Fiscal Year (FY) 2023 millage (tax) adoption process on May 23, 2023. The City of Clarkston received an analysis of the 2023 Net Tax Digest, the calculated millage rollback rate, and the recommended advertising millage rate.

DeKalb County has requested that our final adopted millage rate be concluded before July 3, 2023. The City of Clarkston set a proposed <u>advertised</u> millage rate of 15.89 mills. This is the millage rate that will be advertised for public information. The proposed <u>millage is not necessarily</u> the same rate the Council will eventually adopt. The final adopted millage rate may be the same as the proposed (advertised) rate or lower than the proposed rate. The final millage rate adopted by the City Council may not be greater than the proposed (advertised) millage rate.

The Council must hold three public hearings if the proposed millage rate is greater than the millage rollback rate (11.253). The purpose of this meeting is to take public comments on the millage rate for consideration of the final adopted rate. There must be 7 days between the public hearings. Two meetings can be held on the same day with one starting prior to noon, scheduled for June 20, 2023, beginning at 10:00 am, and a second meeting that will begin at 6:30 pm, also on June 29, 2023.

The following represents the Clarkston millage rate history back to Fiscal Year (FY) 2014:

<u>FY</u>	<u>MILLAGE</u>
2014	21.11
2015	17.11
2016	15.89
2017	15.89
2018	15.89
2019	15.89

2020	15.89	
2021	14.89	
2022	14.89	
2023	15.89	PROPOSED with ADOPTED FY 2023

At the Dec 6, 2022, City Council Meeting, the Clarkston City Council adopted the FY 2023 General Fund budget (Total: \$7,328,408 Property Tax: \$4,083,616), that included the same proposed millage rate of 14.89.

Value of 1 mill:	2023 - \$ <u>334,508</u>	2022 - \$ <u>263,542</u>
Tax Digest increases:	2022 to 2023: <u>27.06</u> %	2021 to 2022: <u>4.51</u> %

**RECOMMENDATION:** 

Staff recommends keeping the millage rate at 15.89 mills.

# MILLAGE RATE UBLIC HEARING 2023 CITY OF CLARKSTON










**MILLAGE RATE** PRESENTATION

PUBLIC **HEARINGS** 

DISCUSSIONS

**ADOPT** RESOLUTION **SETTING THE FINAL MILLAGE** RATE



## THE ADOPTION PROCESS

ADOPTION CITY COUNCIL MEETING JUNE 29th @ 7PM

## \*PUBLIC HEARING #3 SPECIAL CALLED MEETING JUNE 29th @ 6:30 PM


## \*PUBLIC HEARING #2 SPECIAL CALLED MEETING JUNE 20th @ 6:30 PM


\*PUBLIC HEARING #1 SPECIAL CALLED MEETING JUNE 20th @ 10 AM





\*The purpose of the public hearing is to take public comment on the millage rate for consideration in setting the final adopted rate






## DEFINITIONS

**APPRAISED VALUE** THE TOTAL ESTIMATED VALUE OF YOUR PROPERTY (LAND& BUILDING.) 40% OF THE APPRAISED TOTAL VALUE. \* EXEMPTIONS WILL LOWER THIS AMOUNT.

TAX DIGEST THE VALUE OF A PROPRETY IN AN AREA AT 40% OF THE TOTAL APPRAISED VALUE.

A "MILL" A PROPERTY TAX LEVY OF \$1 PER \$1000 OF TAXABLE PROPERTY VALUE.

**ROLLBACK RATE** IS THE MILLAGE RATE THAT WOULD RAISE THE SAME AMOUNT OF REVENUE AS THE PREVIOUS YEAR. TYPICALLY LOWER THAN THE EXISTING MILLAGE RATE.




## 5-YEAR NET DIGEST

# CITY OF




## CURRENT 2023 PROPERTY TAX DIGEST & 5-YEAR HISTORY



## **CURRENT 2023 PROPERTY TAX DIGEST AND 5 YEAR HISTORY OF LEVY**

		CITY WIDE	2018	2019	2020	2021	2022	2023
		Real & Personal	167,768,255	212,534,901	224,331,692	255,708,668	267,399,571	339,858,168
		Motor Vehicles	1,068,940	791,010	703,880	596,540	521,900	555,340
	v	Mobile Homes	0	0	0	0	0	0
	A	Timber - 100%	0	0	0	0	0	0
C	U	Heavy Duty Equipment	0	0	0	0	0	0
T	E	Gross Digest	168,837,195	213,325,911	225,035,572	256,305,208	267,921,471	340,413,508
Y		Less Exemptions	10,845,014	4,320,465	4,509,094	4,134,482	4,457,987	5,905,665
		NET DIGEST VALUE	157,992,181	209,005,446	220,526,478	252,170,726	263,463,484	334,507,843
r e	R	Gross Maintenance & Operation Millage	13.7310	15.8900	15.8900	14.8900	14.8900	15.8900
а	A T E	Less Rollback (Local Option Sales Tax)	0.0000	0.0000	0.0000	0.0000	0.0000	0.0000
_		NET M&O MILLAGE RATE	13.7310	15.8900	15.8900	14.8900	14.8900	15.8900
	ТАХ	TOTAL M&O TAXES LEVIED	\$2,169,391	\$3,321,097	\$3,504,166	\$3,754,822	\$3,922,971	\$5,315,330
		Net Tax \$ Increase	\$58,821	\$1,151,706	\$183,069	\$250,656	\$168,149	\$1,392,358
		Net Tax % Increase	2.27%	53.09%	5.51%	7.15%	4.48%	35.49%





## MILLAGE RATES WITH BUDGET IMPACT

	Millage Rate 15.89	Millage Rate 14.89
2023 Preliminary Digest	\$5,315,330	\$ 4,980,822
2023 Budget	\$4,083,616	\$4,083,616
2022 Actual Revenue	\$3,684,586	\$3,684,586
2023 Budget Impact	\$1,231,714	\$897,206

current millage rate 14.89

Millage Rate 13.89

\$ 4980,822

\$4,083,616

Millage Rate 13.00

\$4,980,822

\$4,083,616

\$3,684,586

\$562,698

\$3,684,586

\$264,986

# MILLAGE RATE CALCULATIONS

# CITY OF





**APPRAISED VALUE** 



\$40,000 TAXABLE VALUE



**CITY PROPERTY TAX** 

\$635.60

**DIVIDE BY \$1,000** 

40

MULTIPLY BY

MILLAGE RATE (15.89)

15.89

**DIVIDE BY \$1,000** 

\$40,000

TAXABLE VALUE

\$40,000

**APPRAISED VALUE** 

\$100,000

\$100,000

\$40,000

\$40,000 \$40,000 MULTIPLY BY DIVIDE BY \$1,000 MILLAGE RATE (13.89) **DIVIDE BY \$1,000** 

40

**CITY PROPERTY TAX** 



**CITY PROPERTY TAX** 

40

\$595.60

14.89

MULTIPLY BY MILLAGE RATE (15.89)

## CALCULATIONS

APPRAISED VALUE

13.89

MULTIPLY BY MILLAGE RATE (13.00)

13.00

**CITY PROPERTY TAX** 

APPRAISED VALUE

\$100,000

\$40,000

TAXABLE VALUE

40

\$520.00



# MILLAGE RATE UBLIC HEARING 2023 CITY OF CLARKSTON

